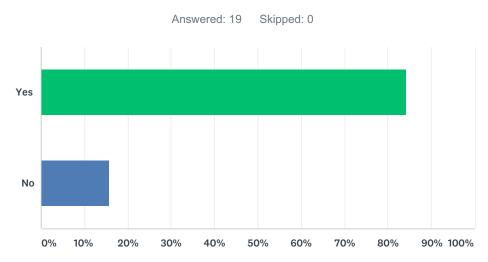
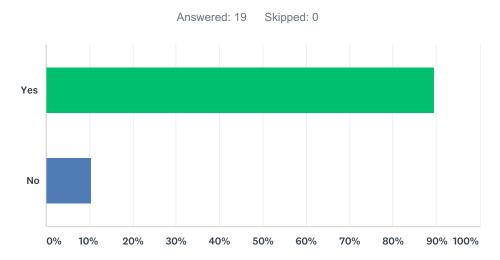
Q1 Are you supportive of Peterborough City Council extending the designated area for the Woodston PSPO as shown in the map?



ANSWER CHOICES	RESPONSES	
Yes	84.21%	16
No	15.79%	3
TOTAL		19

Q2 Please explain your answer

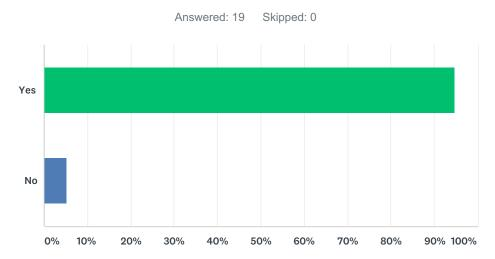
Q3 Are you supportive of Peterborough City Council restricting persons within the designated area (whole proposed PSPO area) from consuming alcohol or be in possession of an open vessel containing alcohol?



ANSWER CHOICES	RESPONSES	
Yes	89.47%	17
No	10.53%	2
TOTAL		19

Q4 Please explain your answer

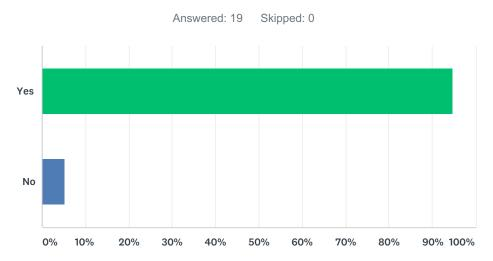
Q5 Are you supportive of Peterborough City Council dispersing individuals from an area if an authorised officer is of the opinion that the individual is under the influence of an intoxicating substance?



ANSWER CHOICES	RESPONSES	
Yes	94.74%	18
No	5.26%	1
TOTAL		19

Q6 Please explain your answer

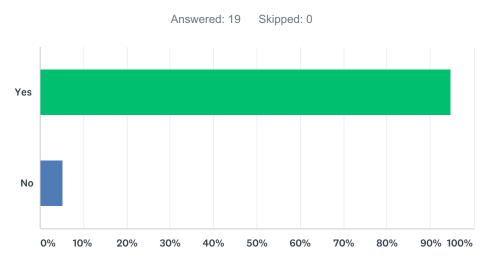
Q7 Are you supportive of Peterborough City Council dispersing individuals from an area if an authorised officer is of the opinion that the individual is causing harassment, alarm or distress?



ANSWER CHOICES	RESPONSES	
Yes	94.74%	18
No	5.26%	1
TOTAL		19

Q8 Please explain your answer

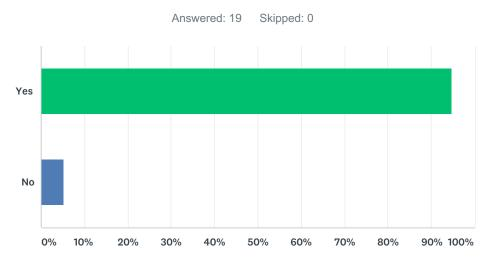
Q9 Are you supportive of Peterborough City Council enforcing littering or spitting in the defined area?



ANSWER CHOICES	RESPONSES	
Yes	94.74%	18
No	5.26%	1
TOTAL		19

Q10 Please explain your answer

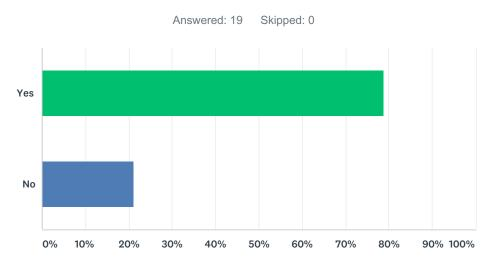
Q11 Are you supportive of Peterborough City Council enforcing against urination and defecation in the defined area?



ANSWER CHOICES	RESPONSES	
Yes	94.74%	18
No	5.26%	1
TOTAL		19

Q12 Please explain your answer

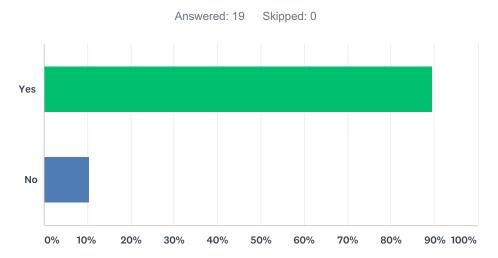
Q13 Are you supportive of Peterborough City Council prohibiting camping in any public place in the defined area?



ANSWER CHOICES	RESPONSES	
Yes	78.95% 1	15
No	21.05%	4
TOTAL	1	19

Q14 Please explain your answer

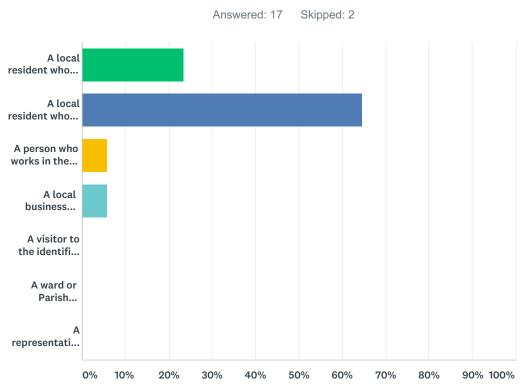
Q15 Are you supportive of Peterborough City Council prohibiting adults from being present in a children's playground area unless they are accompanying a child of 14 or under?



ANSWER CHOICES	RESPONSES	
Yes	89.47%	17
No	10.53%	2
TOTAL		19

Q16 Please explain your answer

Q17 Do you have any additional comments?



ANSWER CHOICES	RESPONS	SES
A local resident who lives in the identified area shown on the map	23.53%	4
A local resident who lives outside the identified area shown on the map	64.71%	11
A person who works in the identified area shown on the map	5.88%	1
A local business owner/manager	5.88%	1
A visitor to the identified area shown on the map (e.g. shopper, tourist, on business)	0.00%	0
A ward or Parish Councillor	0.00%	0
A representative of a local community or voluntary group (please state the name of the group and postcode below)	0.00%	0
TOTAL		17

Q18 Are you responding as:

Q19 Can you please provide your postcode? This is so that we can map the consultation responses. We will not use your postcode to identify you.